

ETE Select Committee

HCC's Programme of Electric Vehicles and Energy Reduction Initiatives

15 January 2019

Presentation by Steve Clow and Paul Roebuck Property Services





Energy and Carbon Reduction Programme

- A successful programme commenced in 2010 which is exceeding its targets
- Carbon Management Strategy approved by Cabinet in 2010
- Phase 1 : 20% reduction by 2015 (23% achieved)
- Phase 2 : 40% reduction by 2025 (Achieved early by 2018)





Energy Cost Savings Achieved (For County Council and Schools)

- £30 million total since 2010
- Carbon Tax Charges reduced by £385,000
- Carbon consumption reduced from 54,200 to 32,400 tonnes since 2010





How has this been achieved?

- Reduced number of office buildings (Workstyle Programme)
- Streetlighting modernisation programme
- Boiler Controls and other modern technology
- Photovoltaic roof installations
- Energy Performance Programmes (building improvements)
- Major LED lighting replacement programme



Financial and Skills Strategy



- Up-front capital investment of around £5 million delivering long term revenue savings
- Prioritise programmes that have a sustainable pay-back – around 5 to 7 years
- Take advantage of Government interest free loans – Salix
- Energy purchased in bulk to get best prices
- Property Services specialist team all funded from the programme investment



Looking Forward



- Further LED lighting programmes
- Further EPP programmes
- Battery Technology testing project
- Schools EPP delivery programme selffunded and at no cost to them
- Electric Vehicle Charging and Fleet
 replacement









Property Services and HTM Driving Transition to Electric Vehicles

- o Background
- Electric Vehicle Trend
- Vehicle Suitability
- HCC Activity

Background



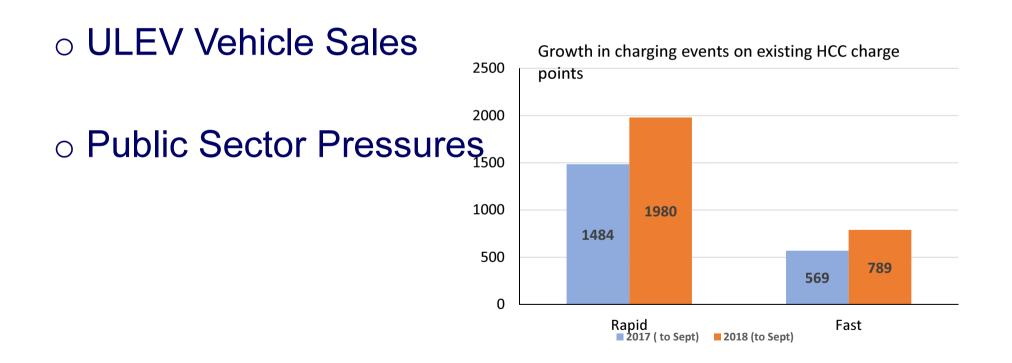
- Government Policy
- \circ Benefit of EV Vehicles
- Existing HCC EV Charge Points
- **o HCC Existing Vehicle Fleet**
- o Grey mileage





Electric Vehicles and Charging -Trend

 $_{\odot}$ EV Charging Growth in Hampshire



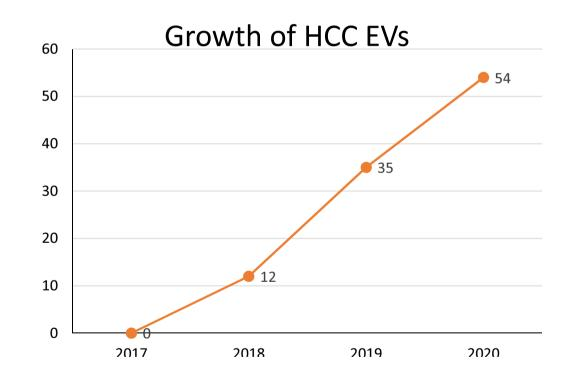
Vehicle Suitability



Journey length
Business purpose
Market availabilit



Fleet vehicle transition in progress
How many vehicles?
Vehicle replacement programme
Savings





Charging network required

- CSR EV Framework:
 - Feasibility
 - Installation and deployment
 - Service and Management
 - Adoption of existing charging points
- $\,\circ\,$ For Fleet, staff and public
- 30 organisations signed up to use it from Devon to East Sussex and up to Oxford, 1 County outside of Framework area willing to use it - Hertfordshire
- Value £27m

EV Charging

- How it works, and who is paying
- Public charging
- Staff
- Initial £4m external supplier funding







- HCC Fleet chargers in hubs, depots, etc
- EVs currently used by 8 services:

Asbestos Team	Engineering Consultancy
Adults Services	HTM
Countryside	HC3S
ETE Highways	Corporate H&S Team



On-street challenges

Parking Spaces
Signage
Equipment

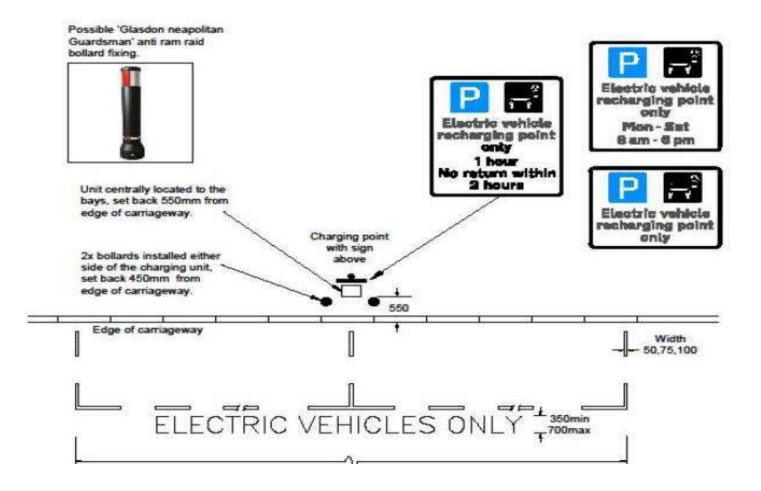




 Limitations
 ETE Highways activity



On-street Electric Vehicle Charge Property Services Points



The Future





WHO

KNOWS?

